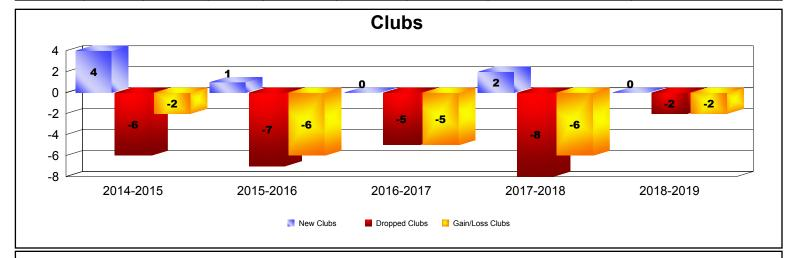
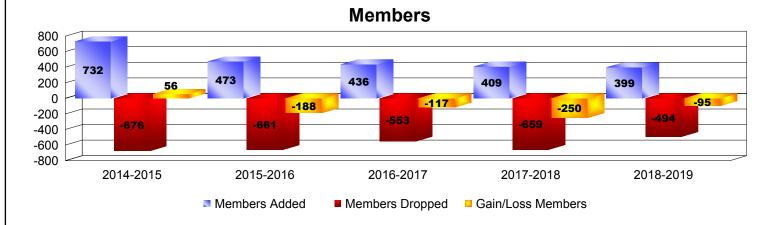
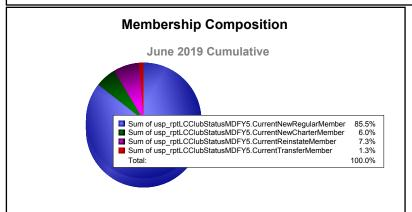
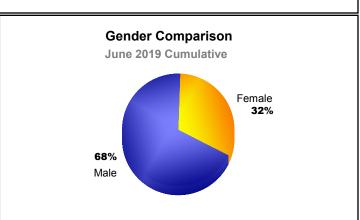
Multiple District 8 As of June 2019 Cumulative

Year	New Clubs	Dropped Clubs	Gain/ Loss Clubs	New Members	Charter Members	Reinstate Members	Transfer Members	Total Member Added	Total Members Dropped	Gain/ Loss Members
2014-2015	4	-6	-2	487	188	26	31	732	-676	56
2015-2016	1	-7	-6	403	35	20	15	473	-661	-188
2016-2017	0	-5	-5	396	3	19	18	436	-553	-117
2017-2018	2	-8	-6	296	88	12	13	409	-659	-250
2018-2019	0	-2	-2	341	24	29	5	399	-494	-95
Average	1	-6	-4	385	68	21	16	490	-609	-119









MBR0065 Page 1 of 1 10/3/2019 3:02:52PM